RNA/DNA/Protein Purification Products from MACHEREY-NAGEL

RNA/DNA/Protein Mini spin kit

Maximum output – in one procedure

NucleoSpin® TriPrep

Plesmanlaan 1d 2333 BZ Leiden The Netherlands T. 431 (0)71 568 10 00 T. Belgium: 0800 71640 F. 431 (0)71 568 10 10 info@bioke.com

Simultaneous extraction of Total RNA
Genomic DNA
Total protein
from one unsplit sample

One Prep – Three results!



NucleoSpin® TriPrep

Parallel isolation of RNA, DNA, and protein for most significant gene expression profiling

▶ One Prep – Three results

Total RNA of superior quality – for reliable RT-PCR and all common downstream applications Genomic DNA of high purity – ready-to-use for e.g. PCR, sequencing, restriction enzyme digestion Total protein in high recovery – directly suitable for quantification, SDS-PAGE, and Western blot analysis

Rely on your experiments

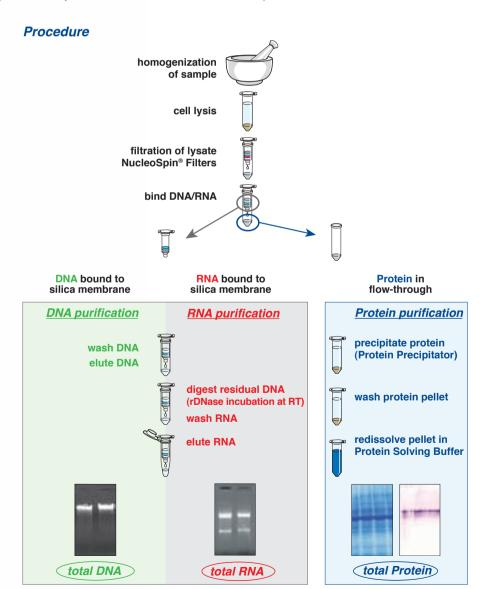
RNA/DNA/protein extracted from one unsplit sample – direct correlation – no variations

Save your time

Parallel isolation of RNA, DNA, and protein within one hour

Save precious sample material

Maximum output – isolate three analytes from one sample High sensitivity – ideal for small and limited samples



Product at-a-glance

Technology Silica-membrane technology

Sample material $\leq 5 \times 10^6 \text{ cells}$

≤ 30 mg human/animal tissue

≤ 100 mg plant tissue

Typical yield DNA ≤ 6 µg

RNA \leq 70 µg Protein \leq 1,200 µg

Typical Ratio A_{260}/A_{280} DNA 1.7 – 1.9 RNA 1.9 – 2.1

Preparation time RNA/DNA/protein ~ 60 – 75 min


RNA/DNA \sim 45 min Protein \sim 35 min



Application data

RNA/DNA/protein extraction from a large variety of starting materials

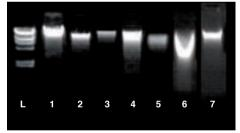
RNA, DNA, and protein were isolated in parallel from the same source. The range of starting materials covers tissues, cells, plant materials, yeast, and bacteria.



Total RNA of high structural integrity

RNA was eluted in 50 μ l RNase-free H $_2$ O. The RNA integrity number (RIN) was measured for all mammalian samples. RIN was 9.5 for HeLa cell RNA and 8.9 for mouse liver RNA.

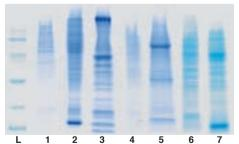
RNA analyzed on Agilent 2100 Bioanalyzer/RNA 6000 Nano Kit* Lane L: RNA Ladder (RNA 6000 Nano Marker; Agilent), Lanes 1-7: see table below



Total DNA of high molecular weight and purity

DNA was eluted in 100 μ l *DNA Elute* buffer. A₂₆₀/A₂₈₀ ratios are in the range of 1.81 - 1.94.

DNA analyzed on 1% TAE agarose gel electrophoresis* Lane L: DNA Ladder (Lambda DNA/HindIII; Fermentas), Lanes 1-7: see table below



Total Protein in high recovery

Extracted proteins were solved in *Protein Solving Buffer*. The proteins are ready to use in SDS-PAGE analysis, as well as for western blotting.

Total Protein analyzed on SDS-PAGE* Lane L: Protein ladder (low molecular weight marker; GE), Lanes 1-7: see table below

Sample Material **Sample Amount** Lane Human cells (HeLa) 106 cells 1 Mouse liver 2 3 mg Fish (Zebrafish) 1 larvae 3 Plant root 100 mg 4 Plant leave 100 mg 5 Yeast 108 cells 6 109 cells Bacteria

High quality RNA, DNA, and protein from the same source

Perfectly suitable for gene expression profiling

^{*} Figures are compiled from different gels and runs, aligned to the corresponding length markers

Also available:

Protein Quantification Assay

Sensitive, fast, and convenient assay for protein quantification

Compatible with reducing agents and detergents

Excellent interoperability with Laemmli buffer and other buffers containing SDS, reducing agents, dyes Perfect in combination with NucleoSpin® TriPrep and NucleoSpin® RNA/Protein

Timesaving and easy-to-use

Quantification results in only 40 min Protocols for microplates, microcuvettes, semi-microcuvettes, and low volume photometers

Accurate and reliable

Protein concentration down to 0.001 µg/µl Correlation coefficient of 0.97 - 1.00



Protein quantification made easy!

| Ordering information | tion |
|----------------------|------|
|----------------------|------|

| Product | Preps | Cat. No. |
|--|-----------|--------------------|
| Mini spin columns NucleoSpin® TriPrep* Mini spin kit for the simultaneous isolation of total RNA, genomic DNA, and total protein from a wide variety of unsplit samples. | 10/50/250 | 740966.10/.50/.250 |
| Buffers and reagents Protein Quantification Assay Buffers and reagents for the quantification of proteins. Compatible with detergents and reducing agents. Reference protein BSA included. | 50/250 | 740967.50/.250 |
| Related product | | |
| Mini spin columns NucleoSpin® RNA II Mini spin kit for the isolation of total RNA. Including rDNAse and shredders. | 10/50/250 | 740955.10/.50/.250 |
| Mini spin columns NucleoSpin® RNA/Protein Mini spin kit for the simultaneous isolation of total RNA and Protein from unsplit samples. Including rDNAse and shredders. | 10/50/250 | 740933.10/.50/.250 |
| Mini spin columns – XS design NucleoSpin® RNA XS Mini spin kit for the isolation of highly concentrated total RNA from extremely small amount of starting material. Elution down to $5~\mu$ l. | 10/50/250 | 740902.10/.50/.250 |
| Buffer set NucleoSpin® RNA/DNA Buffer set* Buffer set for the simultaneous isolation of RNA and DNA from unsplit samples. To be used in combination with NucleoSpin® RNA II, NucleoSpin® RNA Plant, NucleoSpin® RNA/Protein kits. | 100 | 740944 |

Visit www.mn-net.com/bioanalysis for detailed information

Your local distributor:

MACHEREY-NAGEL

MACHEREY-NAGEL GmbH & Co. KG · Neumann-Neander-Str. 6-8 · 52355 Düren · Germany

Tel.: +49 (0) 2421 969-270 e-mail: tech-bio@mn-net.com

Tel.: +1 484 821 0984 Tel.: +33 (0) 388 682268 Tel.: +41 (0) 62 388 55 00 e-mail: sales-us@mn-net.com e-mail: sales-fr@mn-net.com

Switzerland



^{*} DISTRIBUTION AND USE IN THE USA IS PROHIBITED FOR PATENT REASONS.